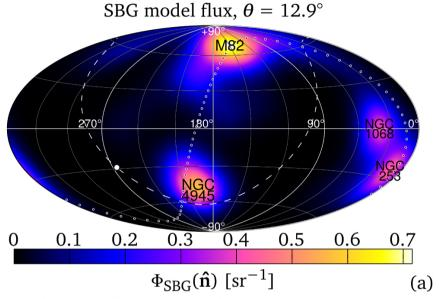
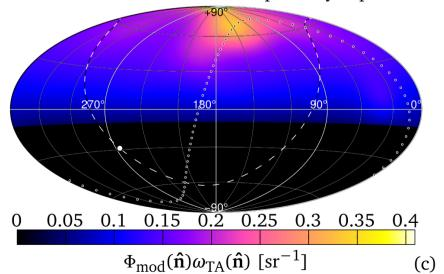
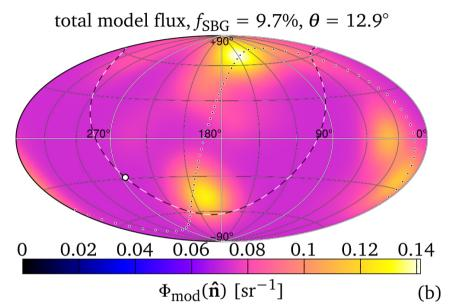
Figure 1. from Testing a Reported Correlation between Arrival Directions of Ultra-high-energy Cosmic Rays and a Flux Pattern from nearby Starburst Galaxies using Telescope Array Data null 2018 APJL 867 L27 doi:10.3847/2041-8213/aaebf9 https://dx.doi.org/10.3847/2041-8213/aaebf9

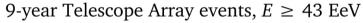
© 2018. The American Astronomical Society. All rights reserved.

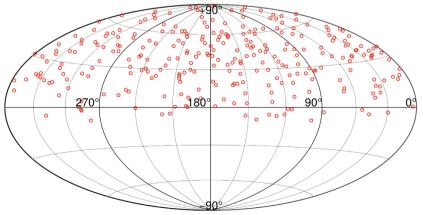


total model flux times Telescope Array exposure









(d)